



















#### Front and Rear LED Lamps

The sharp and sleek headlamps and rear combination lights each feature three LED position beams which give a dynamic impression.




#### **Roof Rails**


The silver anodised aluminium roof rails and integrated rear spoiler provide a sharp aesthetic and aerodynamic smoothness.



#### Stylised Front Grille

The impressive Piano Black raised front grille adds instant presence as soon as you see S-Cross coming. This bold yet refined grille suggests a high centre of gravity to boost the muscular SUV design.





The large, angular front and rear wheel arches add character to the exterior styling and contrast the smooth flowing body lines. Front face and rear bumper trims add further to the confident SUV appearance.









**Spacious Cabin** 

Ample room in both the front and rear seating areas make for a relaxing and enjoyable driving experience.



#### Flexible Luggage Space

The 60:40-split rear seatback and multi-position luggage area board adds maximum versatility so you can pack anything and everything for your next journey.



Panoramic Sunroof\*

Bring more of the outside in with a panoramic sunroof\* that boasts an extra-large opening, with double sliding panels.



Adjustable Rear Seatback

A fully adjustable rear seatback lets rear passengers adjust their seating angle to their preference. Or, can be folded down entirely to increase cargo space.

\*Available on Ultra models only.

# **Own Every Road** S-Cross is an all-around SUV, putting you in control in any driving situation thanks to ALLGRIP Select; Suzuki's 4WD technology. Select from Auto, Sport, Snow and Lock and drive with peace of mind as you take on any road. \*Available on Ultra models only.

# ALLGRIP

#### **Control The Conditions**

ALLGRIP Select uses 2WD in normal conditions to maximise efficiency, only switching to 4WD when it's needed for traction. For more challenging drives, four easily selectable modes let you choose the 4WD setting that best match the driving conditions. Make your selection and drive away with confidence and control.





#### ıto

Prioritises fuel economy by only switching to 4WD when wheel slippage is detected.



#### ort

Improves cornering performance by distributing optimised torque to the rear wheels based on throttle position and engine response.



#### OW.

Provides excellent stability and enhanced traction, especially during acceleration, on snow, unpaved or other slippery surfaces.



#### ck

Delivers maximum torque to the rear wheels when needed to help keep you moving in the toughest terrain.






#### 360 View Camera\*

The 360-degree view provides added safety and convenience. It uses four cameras which are linked to the central display to provide a clear all round view to the driver. Functions include a 3D opening view which enables the driver to check surroundings before moving off and a birds-eye view which supports safe and easy parking.

\*Available on Ultra models only. The 360-view camera is not a replacement for safe driving. Please do not rely on this system alone. Always drive safely.



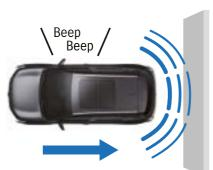


3D view

Top view

#### Front and Rear Parking Sensors

For safer parking, ultrasonic sensors in the front and rear bumpers detect obstacles and warn the driver with sounds and graphics on the multi-information display.





#### **Dual-zone Automatic Air Conditioner**

Thanks to dual-zone AC, you can keep everyone happy, by personalising temperature control to match the individual preferences of driver and front passenger.



#### **Heated Seats**

Heated front seats come as standard, with individual settings for passenger and driver, so everyone can ride comfortably.





#### **Dual Sensor Brake Support (DSBS)**

When in forward motion, the monocular camera and the laser sensor determine if there is a risk of collision with a vehicle or pedestrian. Upon detecting a potential collision, DSBS delivers a warning or implements automatic braking, depending on the situation.



#### **Lane Departure Warning & Prevention**

When driving at speeds of approximately 37mph or faster and the vehicle departs the lane without the driver using a turn signal, the system vibrates the steering wheel and lights a warning indicator in the instrument cluster. As an additional feature, the driver will also notice an automatic input from the steering wheel at this time to ensure the car remains in its correct direction of travel.



#### **Weaving Alert**

At speeds of approximately 37mph or faster, the weaving alert function calculates the driving pattern and issues audio and visual warnings if the vehicle is straying due to driver drowsiness, or other reasons.



#### Blind Spot Monitor (BSM)

BSM detects vehicles located in or approaching the rear blind spots on either side of the vehicle and makes lane changing safer. When a vehicle is approaching or detected in a rear blind spot, a warning icon is illuminated in the relevant outer mirror.



#### **Traffic Sign Recognition**

This system utilises the monocular camera to detect traffic signs, such as speed limits, and displays the sign on the multi-information display to remind the driver. Up to three traffic signs can be displayed at once.



#### **Adaptive Cruise Control**

When there is a vehicle in front, the adaptive cruise control system uses millimetre-wave radar to gauge the distance to it and automatically maintains vehicle-to-vehicle distance in line with the setting selected out of three possible options. When there is no vehicle in front, the system maintains the speed from 25mph to 100mph (where permitted) as input by the driver.



#### Hill Hold Control

The hill-hold control function makes hill-starts easy by preventing the vehicle from rolling backward when the driver moves his or her foot from the brake pedal to the accelerator pedal.



#### Rear Crossing Traffic Alert (RCTA)

RCTA helps the driver avoid collisions when reversing out of parking spaces. When the sensors detect vehicles approaching blind spots in the rear, a buzzer and blinking mirror icons warn the driver.

Always drive safely and do not rely on this system alone. Vehicle-to-vehicle distance varies depending on vehicle speed.

# **Hybrid Drive** Dynamic and responsive driving, paired with either Mild or Full Hybrid technology. And it's this innovative combination of power, control and efficiency that ensures every trip in S-Cross is one to remember. S.CROSS A B MARK LOUIS

Our Mild Hybrid system provides battery assistance, meaning a small electric motor supports the petrol engine when it needs it most, such as during acceleration or going up a hill. The Full Hybrid powertrain provides dual power, switching between the petrol engine and electric motor or using a combination of both to drive the wheels. Whatever your choice, you'll get low CO2 emissions, impressive fuel economy and a brilliant driving experience.





#### Display audio

S-Cross display audio features the latest in digital convenience, including voice recognition, hands-free Bluetooth® calling and smartphone connectivity via Apple CarPlay® & Android Auto™ as standard. It also displays fuel economy, driving range, hybrid energy flow, warnings, and views from the 360 degree\* and rear-view camera. Additionally, a 9-inch HD infotainment display\* and on-board navigation system\* that supports voice recognition keeps you connected at all times.

\*Available on Ultra models only.



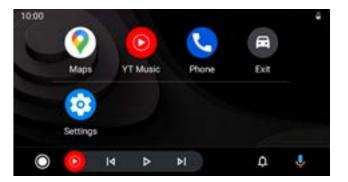
9-inch display audio on Ultra models



7-inch display audio as standard





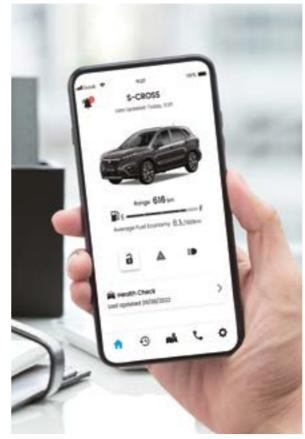






# connect

Seven service functions available through the Suzuki Connect app let you keep tabs on your car at all times, so you can communicate with your car like never before.



### 3

#### **Vehicle Status Notification**

Get status notifications when you've forgotten to lock the doors or turn off headlamps/hazard lamps. The doors can be locked remotely. You can also check fuel level, cruising range and average fuel consumption from the app home page.



#### Parked Car Locator

This function helps you find your car easily in large car parks such as at an airport, simply by looking at the map on your smartphone. You can also share the parking location with your family and friends straight from your smartphone.



#### **Driving History**

Check and manage driving history data for the past 18 months, including date/time, start/end points, distance & average fuel consumption. Separate data by driver or by trip and categorise according to private or business use. You even have the option to export the data if necessary.



#### **Geofencing and Curfew Alert**

By setting area and time parameters, you will be alerted when the car has left or entered a specific area. Curfew alert notifies you when the car has failed to return home at a set time.



#### Security Notifications

Two types of security notification functions let you know if your car alarm is activated or if the engine has been started during a set time period defined by you.



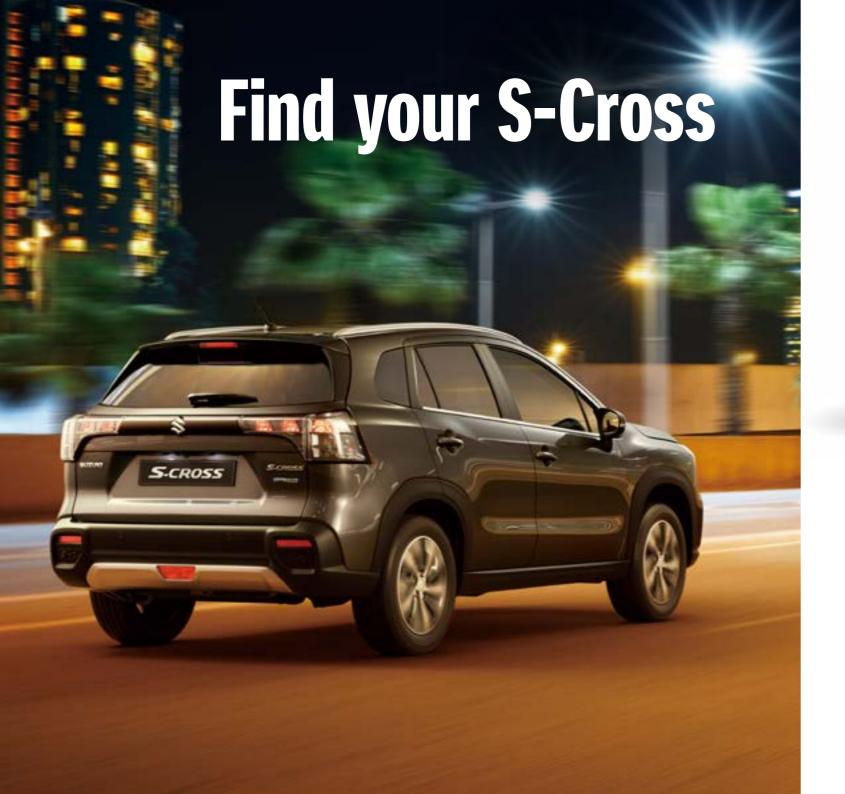
#### **Warning Light Notification**

If there's a problem with your car, a notification will be sent to your smartphone, indicating the cause and recommended actions. Contact details for roadside assistance or your local/preferred Suzuki dealer will be provided.



#### **Recall Notification**

In the event of a service campaign or relevant recall, the information is sent as a notification to your smartphone.







### **MOTION**

#### With rugged looks and high quality styling, the confident Motion comes equipped and ready for true SUV driving. Key features include:

- · 17-inch alloy wheels (painted finish)
- · Front & rear under body trims
- · Aluminium roof rails
- LED headlights (low and high beam)
- · LED daytime running lights
- · Auto headlights & wipers

- · Dual Sensor Brake Support
- · Lane Departure Warning
- · Lane Departure Prevention
- Weaving Alert
- Traffic Sign Recognition
- · Rear Cross Traffic Alert
- · Blind Spot Monitor

- Keyless entry and start
- Front & rear parking sensors Rear parking camera
  - 7-inch infotainment display
  - · Smartphone link with Android Auto™ and Apple CarPlay®
  - Dual-zone automatic air conditioning

- Heated driver's and front passenger's seats
- Electrically folding
- Door mirror with indicator
- · 2-position reclining rear seat

### **ULTRA**

#### With enhanced features across the board, the Ultra also offers the following for the ultimate SUV experience:

- 17-inch alloy wheels (polished finish)
- · 360 view camera
- Leather seat upholstery
- · Double sliding panoramic sunroof

- 9-inch infotainment display
- · Navigation system
- Front centre speaker









White

Energetic Red Pearl Metallic

Sphere Blue Pearl Metallic







Titan Dark Grey Pearl Metallic



Cosmic Black Pearl Metallic



### What's Motability?

The Motability Scheme enables people to get mobile by exchanging their mobility allowance to lease a new car.

Choose your favourite Suzuki Ignis, Swift\*, Vitara, S-Cross or Swace and lease it in exchange for your Government-paid mobility allowance. Many of our models start from Nil Advance Payment – which means you'll pay nothing upfront.

\*Excludes Swift Sport.

### **Build Your Fleet**

Get the best driving experience for your business, with Suzuki.

Practical, stylish, safe and efficient. The award-winning Suzuki range meets all your needs. Plus, with excellent reliability and a dedicated Business Partners team, we're always on your side to help your business deliver more.

Visit cars.suzuki.co.uk/business to find out how we can help.

### **Drive Away With Suzuki Finance**

SUZUKI FINANCE

Once you've found the Suzuki for you, you may want to consider an ideal Suzuki Finance product to go with it.

#### What are the options?

- Personal Contract Purchase Great for those who want flexibility; Once you've agreed your deposit, repayment period and annual mileage, the dealer will work out the monthly repayment amount and optional final repayment amount. After you've made all the monthly repayments you will have 3 options: 1. Own the vehicle by paying the optional final repayment 2. Part exchange\* 3. Return the vehicle (return conditions apply\*\*).
- 2. **Hire Purchase** If you want to own the vehicle at the end this could be the product for you. Once you've agreed your deposit and repayment period, the dealer will work out the monthly repayment amount. Once you have made all the monthly repayments including interest, you will become the owner of the vehicle.
- **Personal Contract Hire** This is a fixed cost rental agreement with no ownership option at the end. Select your new Suzuki, agree the annual mileage and term of agreement and pay an initial rental in advance, followed by regular monthly rentals over the agreed term. When the agreement comes to an end the vehicle must be returned (return conditions apply\*\*).

What's the difference?	НР	PCP	PCH - Subject to Availability	
Length of the agreement	From 1-5 years	From 1-4 years	From 2-5 years	
Deposit/Initial Rental Required	<b>Yes</b> £0 deposit may be available	<b>Yes</b> £0 deposit may be available	Yes Initial payment of between 1–12 months rentals	
Fixed Monthly Repayments	Yes	Yes	Yes	
Maximum Permitted age of car at Agreement End	Typically 14 Years	Typically 7 Years	Typically 5 Years	
Ownership option at agreement end	Yes	<b>Yes</b> After optional final repayment is paid	No Vehicle must be returned	
Mileage and condition restrictions/charges (if you exceed agreed mileage or the vehicle is not in good condition upon return)	No	<b>Yes</b> Charges apply if you return the vehicle	Yes	
Optional Final Repayment No		Yes	No	
End of Contract Goods Return Option	No	<b>Yes</b> Return conditions apply	<b>Yes</b> Return is compulsory. Return conditions apply	

#### CREDIT IS SUBJECT TO STATUS. THE VEHICLE IS AT RISK OF REPOSSESSION IF YOU DO NOT MAINTAIN CONTRACTUAL REPAYMENTS

#### What's next?

For more information or help finding the right product for you, pop into your local dealer or cars.suzuki.co.uk/Suzuki-finance

\*Part exchange subject to settlement of your existing finance agreement; new finance agreements are subject to status.\*\*To avoid incurring charges, the vehicle needs to be in good condition (fair wear and tear accepted) and within the permitted maximum mileage. The vehicle is at risk of repossession if you do not maintain contractual repayment. **Personal Contract Purchase and Hire Purchase**: Credit is available to UK residents aged 18 or over, subject to status. Suzuki Finance is a trading style of Suzuki Financial Services Limited, St William House, Tresillian Terrace, Cardiff, CF10 5BH. Finance is available for Republic of Ireland residents, subject to status, and will vary from the above. The credit provider is Bank of Ireland Finance, which is a registered trading name of Bank of Ireland. **Personal Contract Hire**: Contract Hire is subject to status, age 18 and over. You will not own the vehicle. Contract Hire provided by Suzuki Contract Hire, a trading style of Lex Autolease Limited, Heathside Park, Heathside Park Road, Stockport, SK3 0RB.

# SERVICE PROMISE



We believe everyone should be able to enjoy those little added extras - so we went and made them standard. With a team you can trust and a service you can rely on, you and your Suzuki are always in safe hands.











Wash & vac for all pre-booked work

Vehicle health checks on every visit

Genuine Suzuki service stamp





Range of payment

options to suit vou









transport options

Any additional work agreed by you





#### **Accident Aftercare**

Free management of your accident claims and repairs



### Service Activated Warranty

Free for cars aged 3+ years, up to 7 Years or 100.000 miles\*



### ADDITIONAL OWNER BENEFITS

Your Suzuki experience doesn't stop when you buy the car. We'll continue to look after you long after you've driven off the forecourt.

#### **UP TO 7 YEARS WARRANTY**

Every new Suzuki comes with a warranty that covers you for the first 3 years or 60,000 miles whichever comes first. Followed by an up to 12 months / 10,000 miles additional warranty, with every qualifying service up until your car turns 7 years old or reaches 100,000 miles with our Service Activated Warranty.\*

#### FREE 12 MONTHS BREAKDOWN COVER

We love keeping you on the road, hassle-free. That's why when you purchase a new Suzuki, we give you 12 months of comprehensive roadside cover.

#### FREE 2.000-MILE HEALTH CHECK

When your Suzuki has reached its 2,000-mile birthday, book in for a free service at your local Suzuki dealer to make sure your Suzuki is running like clockwork. After all, we know your Suzuki inside and out.

#### ACCIDENT AFTERCARE

We offer Suzuki Accident Aftercare, which is completely free for all Suzuki owners – and it doesn't matter who was at fault. We'll also manage the insurance claim process.

#### AND DON'T FORGET

To insure your Suzuki with us. Exclusively available for Suzuki owners, our **competitive annual insurance** will cover and protect your Suzuki in the unfortunate event of an accident.

Before you drive your Suzuki away, we can apply our **Gen-3 Glasscoat paint protection** to keep it looking as good as new. Protecting it against acid rain, car wash brushes, bird lime and road grit.

For more information, please contact your local Suzuki Dealership.

CATEGORY	DESCRIPTION	MOTION	ULTRA
	ALLGRIP Select 4-mode 4-wheel Drive system		•
	ABS with EBD and Brake Assist function	•	•
	ESP® (Electronic Stability Program)*	•	•
	Hill hold control	•	•
	Driver & front passenger airbags	•	•
	Front passenger airbag deactivation system	•	•
	Side airbags (incorporated into front seats)	•	•
	Curtain airbags	•	•
Safety	Driver knee airbag	•	•
	Front 3-point ELR seatbelts with pretensioner, force limiter	•	•
	3 x Rear 3-point ELR seatbelts	•	•
	2 x ISOFIX child seat anchorages	•	•
	3 x Child seat tether anchorages	•	•
	Childproof rear door locks	•	•
	Side impact protection beams	•	•
	Tyre pressure monitoring system	•	•
	Dual Sensor Brake Support	•	•

CATEGORY	DESCRIPTION	MOTION	ULTRA
	Lane Departure Warning	•	•
	Lane Departure Prevention	•	•
	Weaving Alert	•	•
	Traffic Sign Recognition	•	•
Safety	Blind Spot Monitor	•	•
	Rear Cross Traffic Alert	•	•
	eCall	•	•
	Emergency stop signal	•	•
	Emergency flat tyre repair kit	•	•
	Immobiliser	•	•
	Security alarm	•	•
	Remote central door locking	•	•
Security	Deadlocks	•	•
	Freewheeling key cylinders	•	•
	Locking wheel nuts	•	•
	Visible VIN	•	•

\*ESP® is a registered trademark of Daimler AG.

CATEGORY	DESCRIPTION	MOTION	ULTRA
	Engine auto stop start system	•	•
	Keyless entry and start	•	•
	Front & rear parking sensors	•	•
	Rear parking camera	•	•
	360 view camera		•
	Adaptive Cruise Control with speed limiter	•	•
	3-spoke leather covered steering wheel	•	•
	Telescopic adjustable steering wheel	•	•
	Tilt-adjustable steering wheel	•	•
Comfort & Convenience	Gear shift paddles	AGS only	AGS only
Convenience	Tachometer	•	•
	4.2 inch colour LCD information display	•	•
	Lights-on and key-in reminder	•	•
	Front & rear seatbelt reminder	•	•
	Electric front windows	•	•
	Electric rear windows	•	•
	Front map light	•	•
	Centre cabin light	•	•
	Glovebox light	•	•

CATEGORY	DESCRIPTION	MOTION	ULTRA
	Centre lower console box light	•	•
	Front footwell lights	•	•
	Luggage area lamp	•	•
	Front sun visors with vanity mirrors & ticket holders	•	•
	Front vanity mirrors illumination	•	•
	Passenger's side assist grips	•	•
	2 x Rear assist grips	•	•
Comfort &	Foot rest (driver's side)	•	•
Convenience	12V accessory socket (centre lower box)	•	•
	12V accessory socket (luggage area)	•	•
	Front centre armrest	•	•
	Rear centre armrest	•	•
	Driver seat height adjuster	•	•
	2-position reclining rear seat	•	•
	Fabric seat upholstery	•	
	Leather seat upholstery		•

CATEGORY	DESCRIPTION	MOTION	ULTRA
	Double sliding panoramic sunroof		•
	Dual-zone automatic air conditioning	•	•
	Heater	•	•
	Pollen filter	•	•
	Heated driver's and front passenger's seats	•	•
	LED headlamps (low and high beam)	•	•
	Automatic headlamp levelling	•	•
	Daytime running lights - LED	•	•
	Front fog lamps	•	•
Heating & Visibility	Rear fog lamps	•	•
Visibility	LED rear combination lamps	•	•
	Manual day/night rear view mirror	•	•
	Automatic headlamps	•	•
	Front wiper, 2 speeds (low, high) with adjustable intermittent + washer	•	•
	Rear wiper, 1 speed with intermittent + washer	•	•
	Automatic wiper	•	•
	Electrically adjustable door mirrors	•	•
	Heated door mirrors	•	•
	Electrically folding door mirrors with built-in turn signal lamp	•	•

CATEGORY	DESCRIPTION	MOTION	ULTRA
	17" alloy wheels (painted finish)	•	
	17" alloy wheels (polished finish)		•
	Rear privacy glass	•	•
	Wheel arch extensions	•	•
	Front and rear under body trim - silver	•	•
	Roof rails - aluminium	•	•
	Chrome window sills	•	•
Styling	Body colour exterior door handles	•	•
	Body colour exterior door mirrors	•	•
	Fabric door trim insert, front	•	
	Synthetic leather door trim insert, front		•
	Shift knob piano black with chrome accent	•	•
	Chrome interior door handles	•	•
	Silver A/C vent trims	•	•
	Piano black front grille	•	•

CATEGORY	DESCRIPTION	MOTION	ULTRA
	4 x cup holders (2 x front, 2 x rear)	•	•
	2 x front door and 2 x rear door bottle holders	•	•
	Centre console box	•	•
	Centre lower box	•	•
Storage	Passenger side seat back pocket	•	•
	Rear seat with 60:40 split folding	•	•
	Luggage area cover	•	•
	Removable double luggage room floor	•	•
	Luggage area shopping bag hook, 2 x net hook	•	•

CATEGORY	DESCRIPTION	MOTION	ULTRA
	7-inch infotainment display	•	
	9-inch infotainment display		•
	DAB digital radio	•	•
	Bluetooth integrated into audio unit	•	•
	USB connector	•	•
Entertainment & Communication	Navigation system		•
Communication	Smartphone link with Android Auto™ and Apple CarPlay®	•	•
	4 x speakers	•	•
	2 x tweeters	•	•
	Front centre speaker		•
	Steering wheel mounted audio controls	•	•

### TECHNICAL SPECIFICATIONS

	MODEL		1.4 BOOS MILD H		1.4 BOOSTERJET MILD HYBRID ALLGRIP	1.5 FULL	1.5 FULL HYBRID ALLGRIP		
	AVAILABLE MODELS		MOTION	ULTRA	ULTRA	MOTION	ULTRA	ULTRA	
	Туре			K14D B0	OSTERJET		K	15C	
	Number of cylinders				4			4	
	Number of valves			1	16			16	
Fuelina	Piston displacement	cm <sup>3</sup>		1,3	373		1,	462	
Engine	Maximum output	PS (kW)/rpm		129 (95	) / 5,500		115 (8	5) / 6,000	
	Maximum torque	Nm (lbft)/rpm		235 (173) /	2,000-3,000		138 (10	1) / 4,400	
	Fuel distribution			Direct I	njection		Multipoir	nt injection	
	EU emission standard			Eur	o 6d	Euro 6d			
	Туре		WA06B			MGU			
Floatuia Matau	System		Synchronous motor			Motor generator Unit			
Electric Motor	Maximum output kW/rpm		10 / 3,000			24.6			
	Maximum torque	N·m/rpm	53 / 500			60			
	Туре		6-speed	manual	6-speed manual 4x4	6-speed Autor	nated Manual	6-speed Automated Manual 4x4	
		1st	3.6	15	3.615	3.846		846	
		2nd	1.9	55	1.955	2.238			
		3rd	1.2	07	1.207	1.540		540	
Transmission	Gear ratio	4th	0.8	86	0.886		1.	170	
		5th	0.7	38	0.738		0.868		
		6th	0.6	44	0.644	0.660		660	
		Reverse	3.4	81	3.481		3.769		
	Final gear ratio		4.0	59	4.059	4.688		688	

	MODEL	MODEL			1.4 BOOSTERJET MILD HYBRID HYBRID ALLGRIP		1.5 FULL HYBRID		1.5 FULL HYBRID ALLGRIP
	AVAILABLE MODELS			MOTION	ULTRA	ULTRA	MOTION	ULTRA	ULTRA
	Tyres			215/5	5 R17	215/55 R17	215/5	5 R17	215/55 R17
	Overall length		mm	4,3	800	4,300	4,3	800	4,300
	Overall width		mm	1,7	'85	1,785	1,7	<sup>7</sup> 85	1,785
	Overall height		mm	1,5	85	1,585	1,5	585	1,585
	Wheelbase		mm	2,6	600	2,600	2,6	600	2,600
	Minimum turning circ	le	m	10	0.8	10.8	10	).8	10.8
Weights &	Ground clearance		mm	1	75	175	17	75	175
Dimensions	Seating capacity	Seating capacity		!	5	5	í	5	5
	Luggage capacity (seatback folded, VDA litres)			665		665	665		665
	Luggage capacity (se	Luggage capacity (seatback raised, VDA litres)			30	430	293		293
	Kerb weight inc full o	Kerb weight inc full options		1,235		1,305	1,308		1,378
	Gross vehicle weight	Gross vehicle weight		1,685		1,755	1,740		1,810
	Max towing weight (b	Max towing weight (braked)		1,500		1,500	1,200		1,200
	Max towing weight (u	Max towing weight (un-braked)		600		600	400		400
	Maximum speed		mph / km/h	121 / 195		121 / 195	108	/ 175	108 / 175
	0-62 mph / 0-100 km	0-62 mph / 0-100 km/h		9.5		10.2	12	2.7	13.5
	Fuel tank capacity		litres	4	7	47	4	7	47
	CO2 emissions	(WLTP)	g/km	120	120	133	118	118	132
Performance & Economy		Low	mpg (l/100km)	47.3 (6.0)	46.3 (6.1)	42.1 (6.7)	60.1 (4.7)	60.1 (4.7)	47.0 (6.0)
& Economy	Fuel	Medium	mpg (l/100km)	60.1 (4.7)	58.8 (4.8)	52.3 (5.4)	60.1 (4.7)	60.1 (4.7)	52.3 (5.4)
	consumption	High	mpg (l/100km)	60.7 (4.7)	60.1 (4.7)	54.3 (5.2)	61.4 (4.6)	60.1 (4.7)	57.6 (4.9)
	(WLTP)	Extra High	mpg (l/100km)	47.3 (6.0)	47.3 (6.0)	43.4 (6.5)	45.5 (6.2)	45.5 (6.2)	42.1 (6.7)
		Combined		53.2 (5.3)	53.2 (5.3)	47.8 (5.9)	54.3 (5.2)	54.3 (5.2)	48.7 (5.8)



For more information or to book a test drive, visit: cars.suzuki.co.uk/new-cars/scross/

Fuel economy and CO<sub>2</sub> results for the Suzuki S-Cross range. Mpg (I/100km) (combined): 47.8 (5.9) to 54.3 (5.2). CO<sub>2</sub> emissions: 133 to 118 g/km. Figures shown are for comparability purposes; only compare fuel consumption and CO<sub>2</sub> figures with other cars tested to the same technical procedures. These figures may not reflect real life driving results, which will depend upon a number of factors including the accessories fitted (post-registration), variations in weather, driving styles and vehicle load. Specifications and equipment vary depending on engine, transmission and model grade. Model availability varies by dealer. Please contact your local Suzuki Dealer for full details. All details correct at time of broadcast - November 2023. Vehicles shown throughout this brochure are for illustration only and may feature non-UK/ROI equipment. SuzukiGB PLC, Steinbeck Crescent, Snelshall West, Milton Keynes, Bucks MK4 4AE. Suzuki Customer Services 08085 011959 (UK) or 01 619 3671 (ROI). Calls may be recorded or monitored.